Envision BY THE NUMBERS

Q4-2024



Purpose

To equip Envision Sustainability Professionals (ENV SPs) and other champions for sustainable infrastructure with Envision stats and graphs, which may be used to support presentations on Envision, business cases, etc.

This PowerPoint presentation shall be updated quarterly each year in January, April, July, and October.

Please credit ISI.

Questions? Please direct them to info@sustainableinfrastructure.org



What's Inside

- 1. Founders & Global Partners
- **2. Envision By the Numbers:**Project Verification & Awards
- **3. Envision By the Numbers:** Education & Credentialing
- **4. Envision By the Numbers:** Members & Suppliers





Founders & Global Partners



Institute for Sustainable Infrastructure (ISI)

Education and research nonprofit (501c3) based in Washington, D.C.

Founded in 2010 by ACEC, APWA, and ASCE









Collaborated with the then **Zofnass Program for Sustainable Infrastructure at the Harvard Graduate School of Design** to develop a sustainability rating system for infrastructure. The first version of the **Envision Sustainable Infrastructure Framework** was introduced in 2012.



The now **Zofnass Research Program** moved from Harvard to ISI in 2022 to support ongoing industry research, development, and application.





ISI Global Activity

Canada

Canadian Society for Civil Engineering (CSCE)

Chile

Chile Green Building Council (GGC)

China

In-country representative office

Colombia

Consejo Colombiano de Construcción Sostenible

(CCCS) (CCCS)

East Africa

Miundo Misingi Hub

Guatemala

Guatemala Green Building Council (GGGC)

Italy

Institute for Certification and Quality Branding

for Products and Services for Construction

(ICMQ)

Mexico

Federación Mexicana de Colegios de

Ingenieros Civiles (FEMCIC)

Spain

<u>Tecniberia</u> and <u>Colegio de Ingenieros de</u>

Caminos, Canales y Puertos (CICCP)



Envision By the Numbers PROJECT VERIFICATION & AWARDS

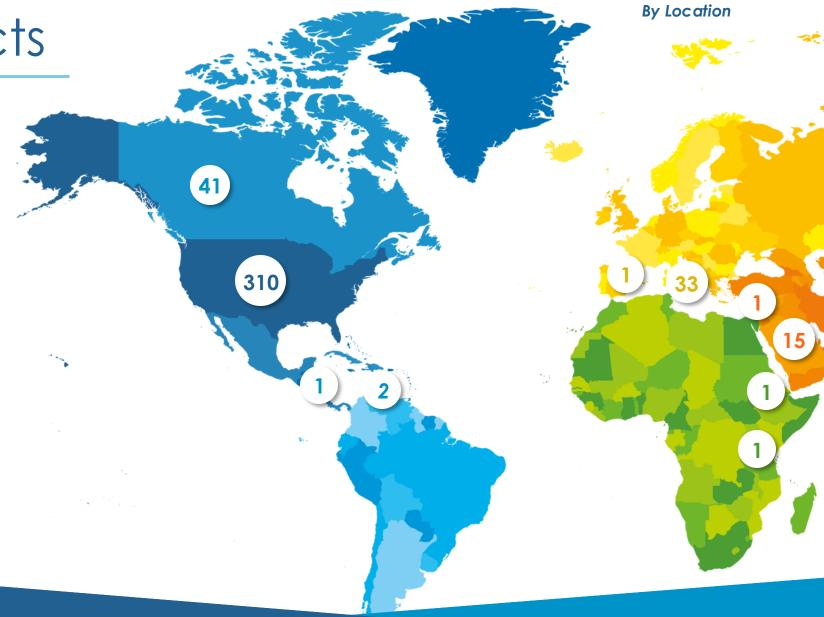


Envision Projects

TOTAL = 406

Cumulative Value = **USD \$284 billion**

As of December 31, 2024





By Sector

Envision Projects

TOTAL = 406

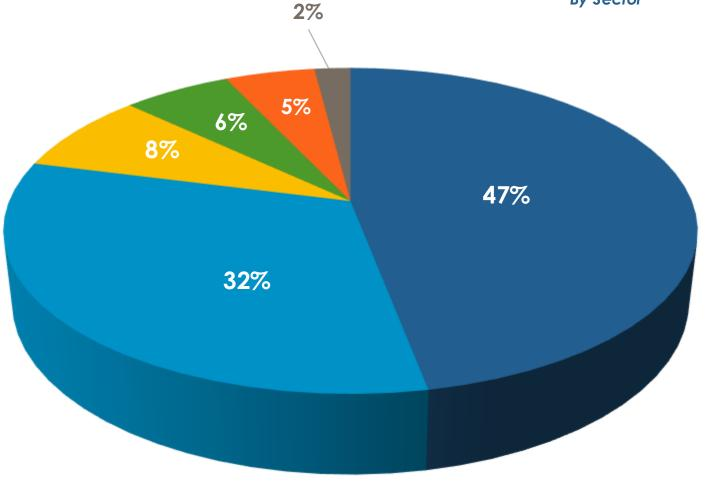
Cumulative Value = USD \$284 billion

As of December 31, 2024





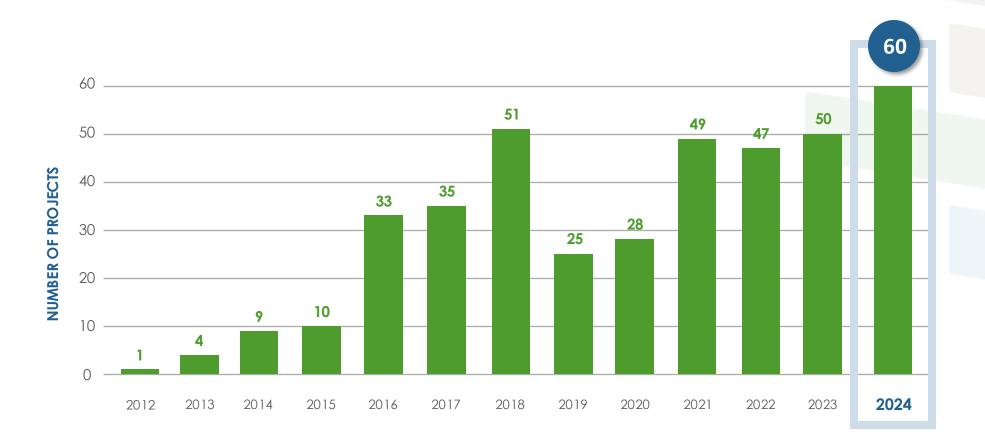
Energy Waste





By Year

Envision Project Registrations



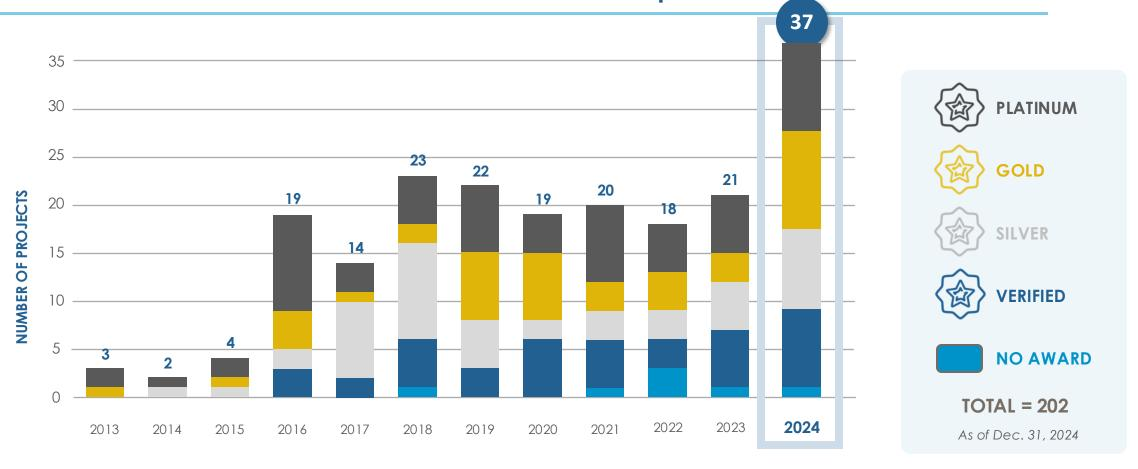
TOTAL = 406

As of Dec. 31, 2024



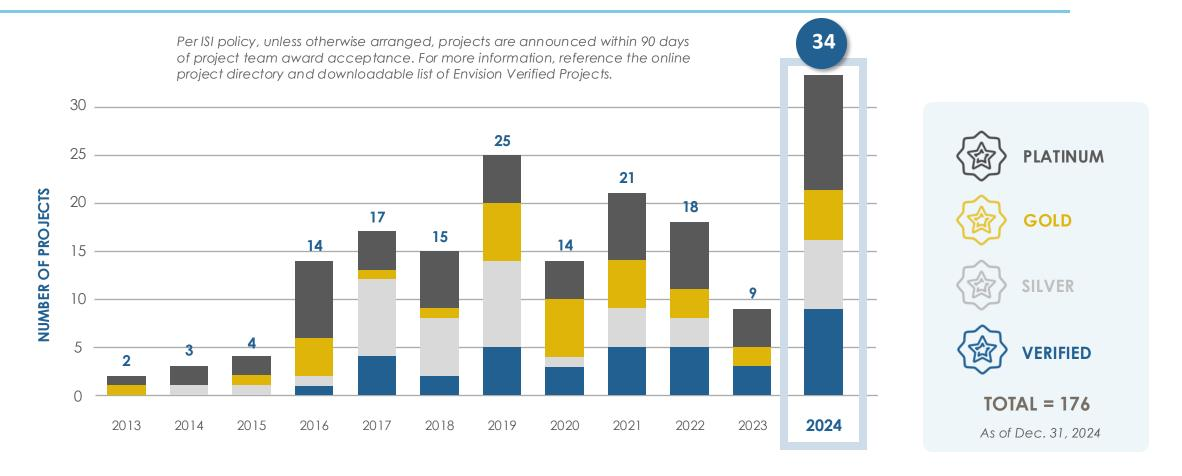
By Year & Award Level

Envision Verifications Completed





Envision Awards Announced





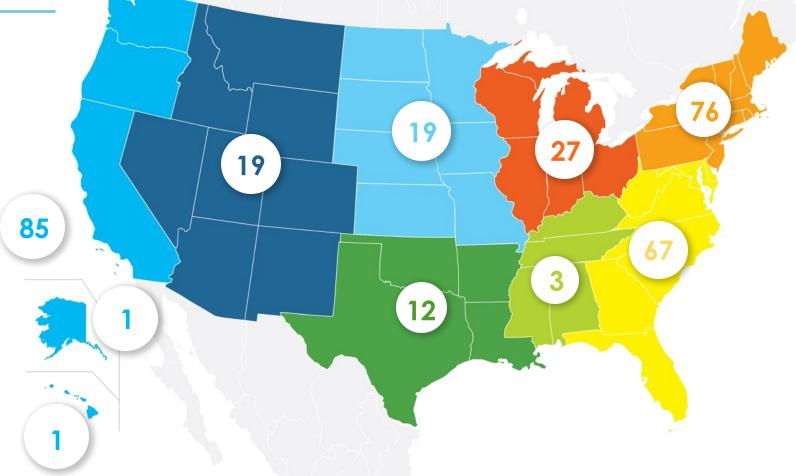
By Location

Envision Projects

TOTAL = 310

Cumulative Value = **USD \$187 billion**

As of Dec. 31, 2024





By Sector

Envision Projects

TOTAL = 310

Cumulative Value = USD \$187 billion

As of Dec. 31, 2024



Water

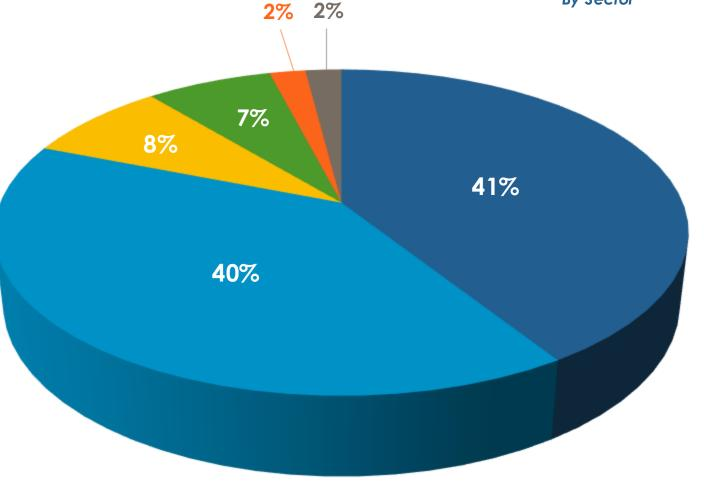
Energy





Other

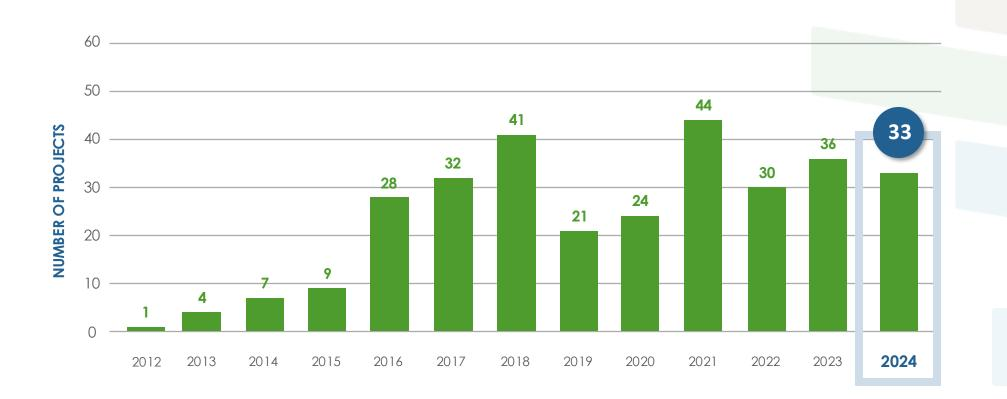
Waste





By Year

Envision Project Registrations

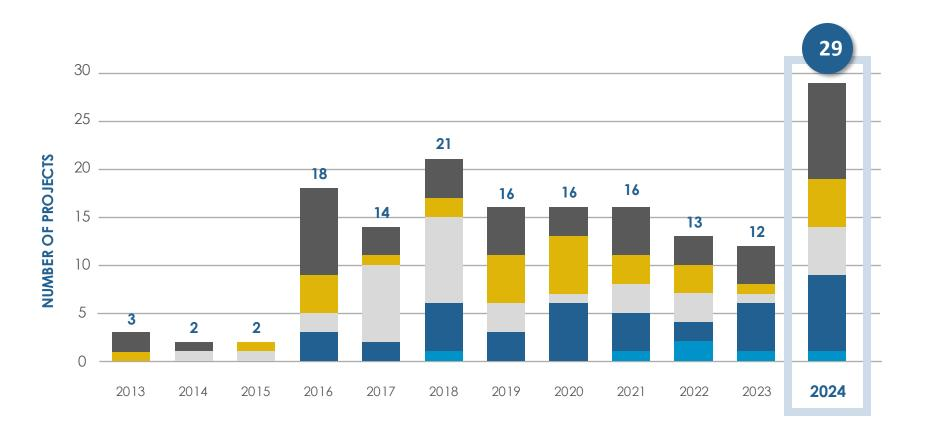


TOTAL = 310

As of Dec. 31, 2024



Envision Verifications Completed

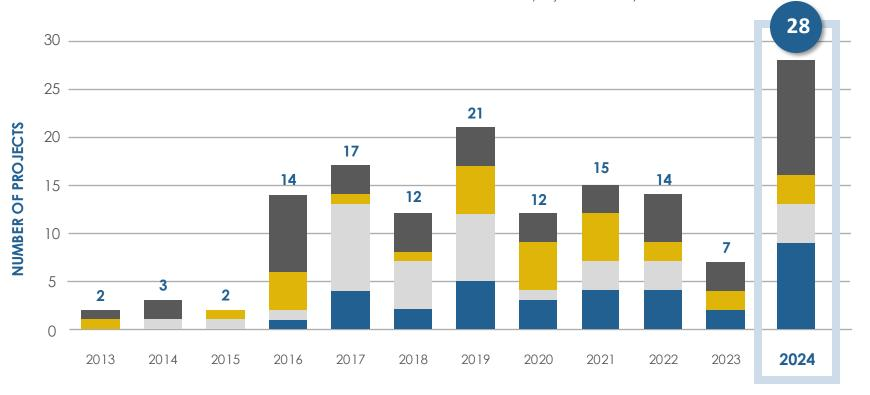






Envision Awards Announced

Per ISI policy, unless otherwise arranged, projects are announced within 90 days of project team award acceptance. For more information, reference the online project directory and downloadable list of Envision Verified Projects.





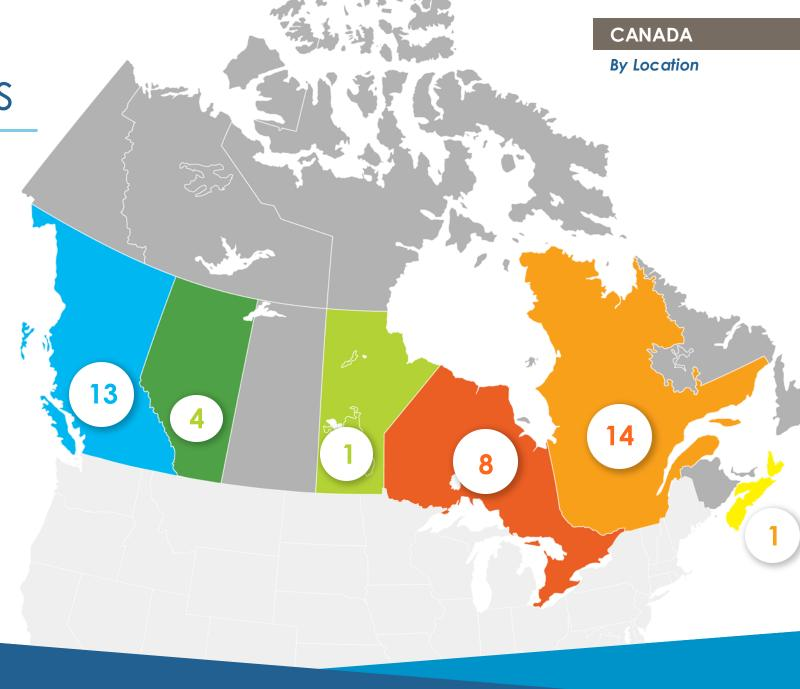


Envision Projects

TOTAL = 41

Cumulative Value = CAD \$22 billion

As of Dec. 31, 2024







By Sector

Envision Projects



Cumulative Value = CAD \$22 billion

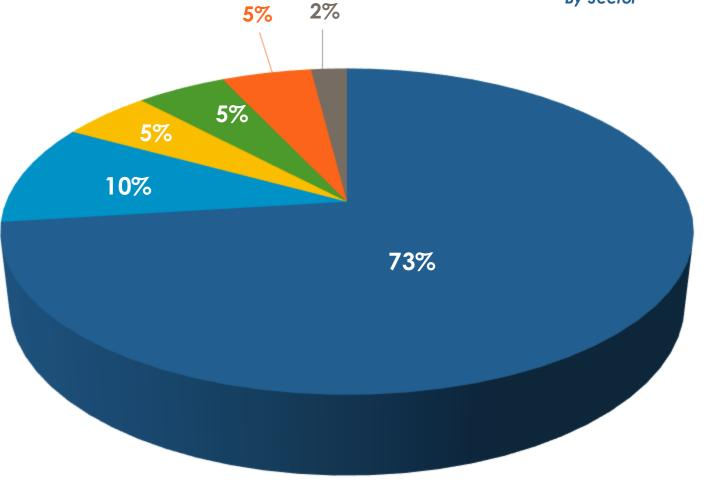
As of Dec. 31, 2024



Water Other

Energy

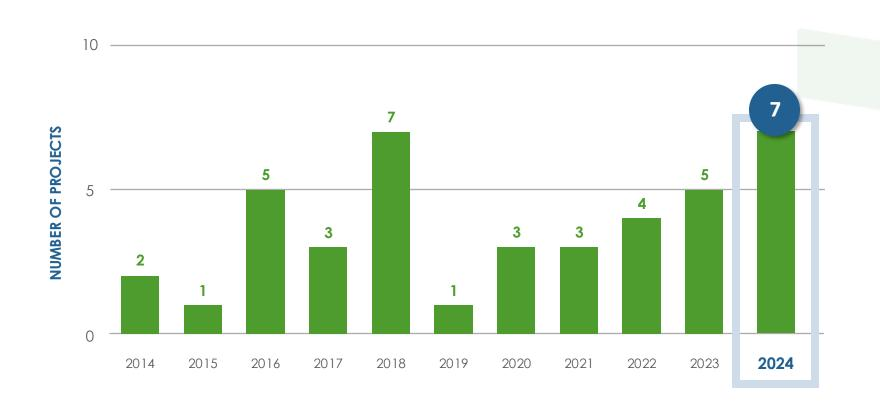
Waste





By Year

Envision Project Registrations

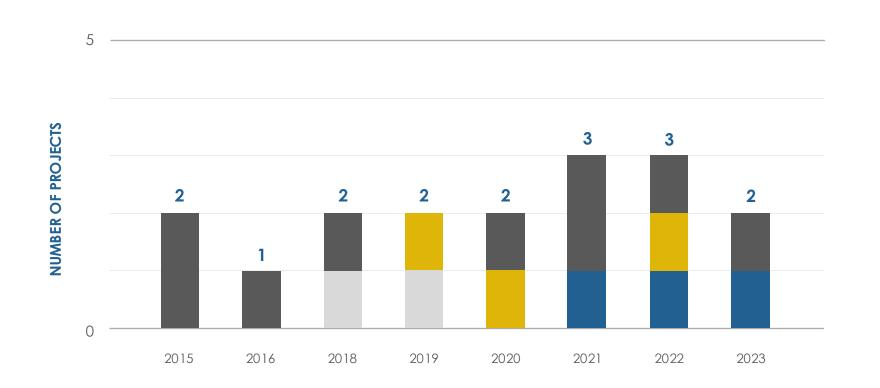


TOTAL = 41

As of Dec. 31, 2024



Envision Verifications Completed

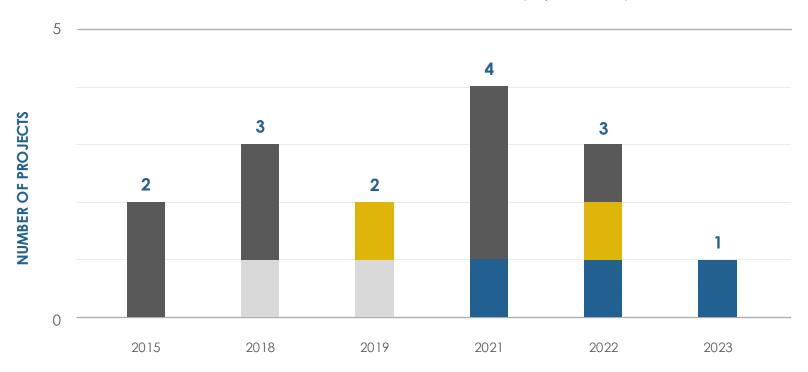






Envision Awards Announced

Per ISI policy, unless otherwise arranged, projects are announced within 90 days of project team award acceptance. For more information, reference the online project directory and downloadable list of Envision Verified Projects.







Envision Awards 2024 Q4

- Albany Solar Project (Green County, WI, USA)
- Beaver Dam Solar Project (Beaver Dam, WI, USA)
- Wautoma Solar Project (Wautoma, WI, USA)
- Springfield Solar Project (Lomira, WI, USA)
- San Diego International Airport Airside Improvements Project (San Diego, CA, USA)
- Eastern Regional Infrastructure Project (Gwinett County, GA, USA)
- Runway 17L-35R Complex Pavement Rehabilitation & Electrical Upgrades (Denver, CO, USA)





Awards (Continued)

- Stazione di Teramo (Teramo, Abruzzo, Italy)
- Stazione di Lecce (Lecce, Puglia, Italy)
- Piazza Sigmund Freud Porta Garibaldi Station (Milan, Italy)
- NE 16th Street & Jefferson Avenue NE Stormwater Green Streets Project (Renton, NJ, USA)





Awards (Continued)

Formal Announcement Pending:

- Northwest Water Reclamation Facility Improvements Project (St. Petersburg, Florida, USA)
- Tallman Island Headworks Improvements (New York, New York, USA)
- Power Distribution Improvements at Tallman Island WRRF (New York, New York, USA)
- Reconstruction of Primary Tanks at Wards Island WRRF (New York, New York, USA)
- Throgs Neck Wastewater Pumping (New York, New York, USA)
- PHL Taxiways Y&U Rehabilitation (Philadelphia, PA, USA)
- Treasure Island Water Resource Recovery Facility (San Francisco, CA, USA)





Albany Solar Project Green County, WI, USA Envision Platinum 2024























Envision By the Numbers EDUCATION & CREDENTIALING



Current ENV SPs

COUNTRIES WITH 10+ ENV SPS

Country	ENV SPs
United States	7530
Canada	883
Italy	697
China	427
Saudi Arabia	173
Spain	73
India	48
U.A.E.	46
Columbia	40
United Kingdom	29
Pakistan	29
Egypt	14
Kenya	12





Current ENV SPs

JURISDICTIONS WITH 50+ ENV SPs

State or Province	ENV SPs
California	898
New York	483
Texas	442
Florida	322
Virginia	208
New Jersey	189
Missouri	155
Washington	142
Pennsylvania	137
Massachusetts	132
Colorado	121

State or Province	ENV SPs
Ontario	114
British Columbia	101
Wisconsin	93
Quebec	85
Illinois	71
Kansas	67
North Carolina	64
Maryland	63
Arizona	60
Ohio	54
Alberta	52

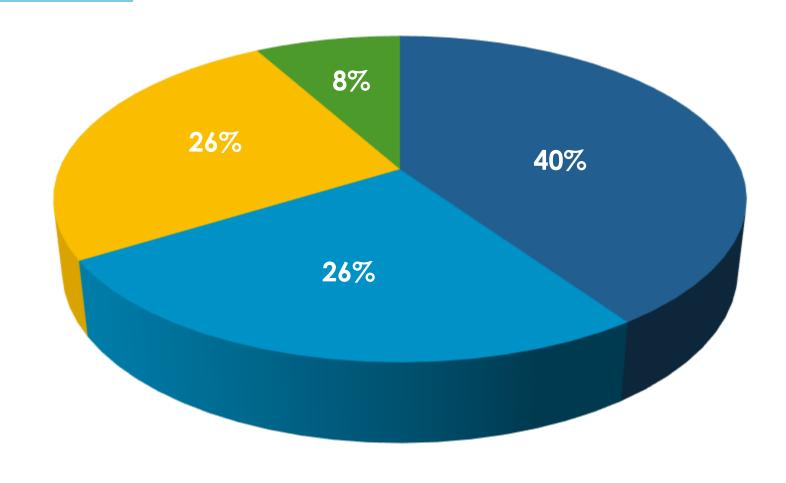




Current ENV SPs

TOTAL = 10,126As of Dec. 31, 2024

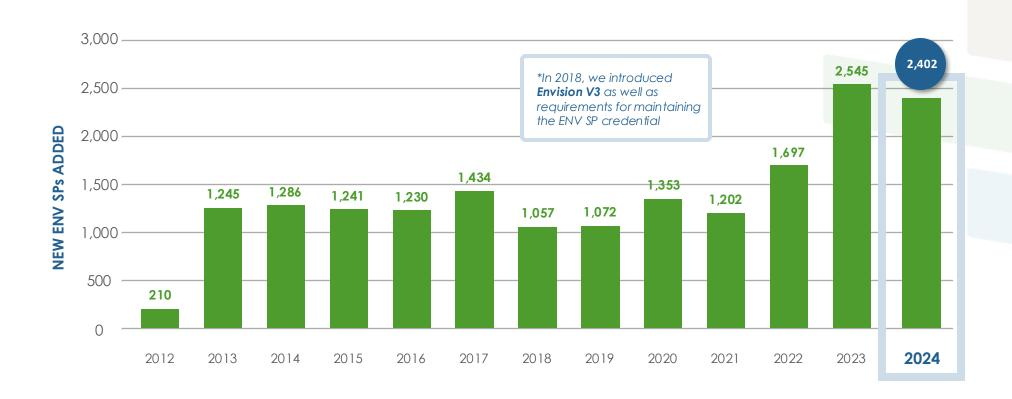
- Companies & Associations
- Individuals
- Public Agencies
- Academic Institutions





By Year

New ENV SP Growth





Envision By the Numbers MEMBERS & SUPPLIERS



By Location

Current Organizational Members

COUNTRIES WITH 3+ MEMBERS

Country	Totals
United States	581
Canada	77
India	8
Egypt	6
Saudi Arabia	5
United Kingdom	4
Pakistan	3
Kenya	3





By Location

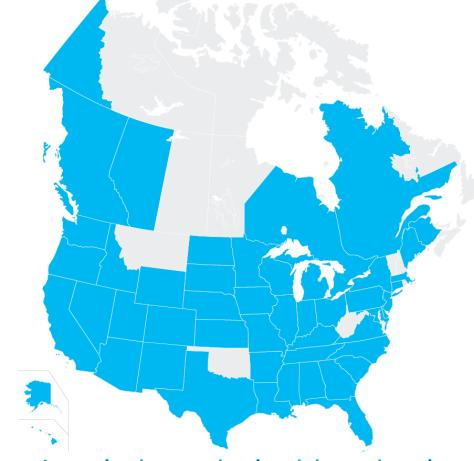
Current Organizational Members

JURISDICTIONS WITH 20+ MEMBERS

State or Province	Totals
California	88
Florida	59
Texas	46
New York	35
Virginia	31
Ontario	25
Washington	23
Colorado	21
Massachusetts	21

TOTAL = 775

As of Dec. 31, 2024



Approximate map showing states and provinces that have ISI organizational members



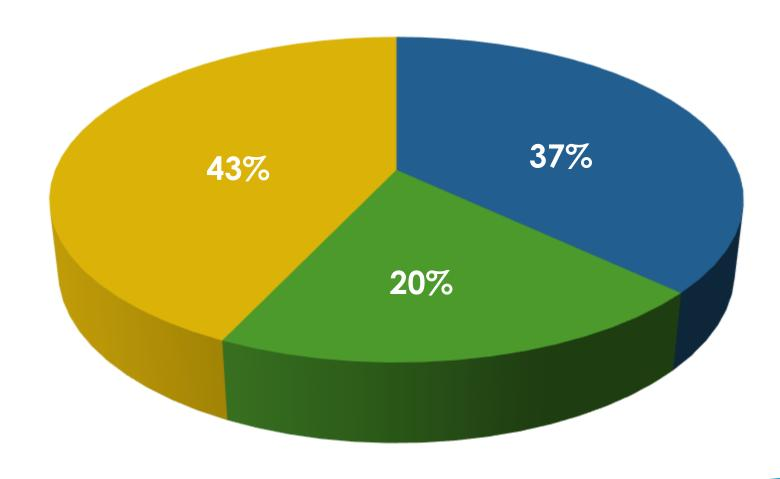
By Type

Current Organizational Members



As of Dec. 31, 2024

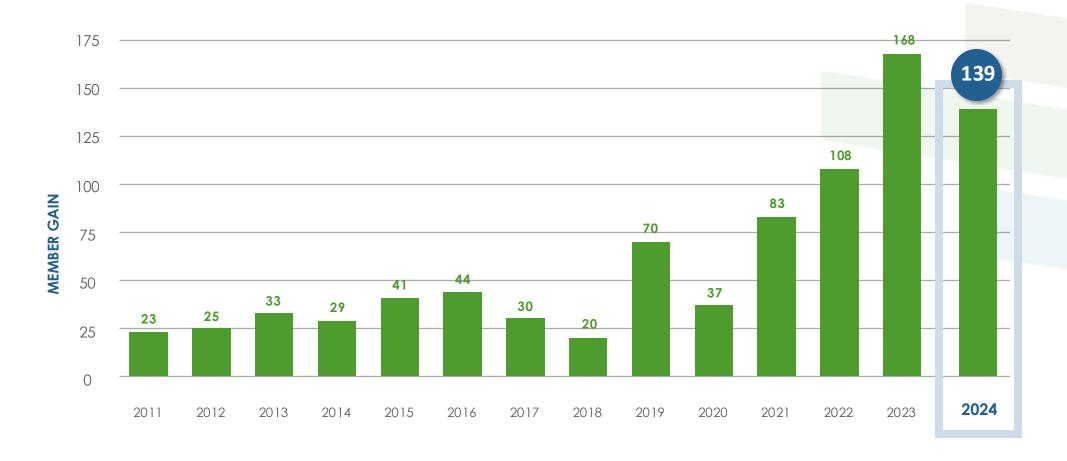
- Companies & Associations
- Public Agencies
- Academic Institutions





By Year

New Organizational Member Growth





Visit our website for a complete list of members

New Organizational Members

PUBLIC AGENCIES

United States:

City of El Dorado (KS)

City of Friendswood (TX)

City of Harrisonville (MO)

County of Volusia (FL)

Denver Department of Transportation and Infrastructure (CO)

Department of Defense (DC)

King County Executive Climate Office (WA)

Montgomery County Planning Commission (PA)

New Jersey Turnpike Authority (NJ)

New York State Department of Transportation (NY)

Town of Lexington (MA)

Canada:

City of Chestermere (AB)

International:

Sustainable Infrastructure Development Institute (South Africa)

COMPANIES & ASSOCIATIONS

United States:

Bentley Systems (PA))

Consor Engineers (TX)

Halff (TX)

Parkhill (TX)

Savino & Miller Design Studio (FL)

Terracon Consultants, Inc. (KS)

Canada:

Canadian Society for Civil Engineering (BC)

Zemlitica Sustainability Consulting (NS)

International:

Antalya-Alanya Otoyolu Insaat Yatirim ve Isletme A.S (Turkey)

ACADEMIC INSTITUTIONS

United States:

Lincoln Memorial University (TN)

Oklahoma State University (OK)

University of Arizona (AZ)

Vanderbilt University (TN)



Thank You!

info@sustainableinfrastructure.org

sustainableinfrastructure.org

Visit sustainableinfrastructure.org/next-steps or scan the QR code for ways to engage with us

- → Learn about membership benefits
- → Explore ENV SP training & exam
- → Find Envision verification guidance

- → Sign up for our monthly newsletter
- → And more!



